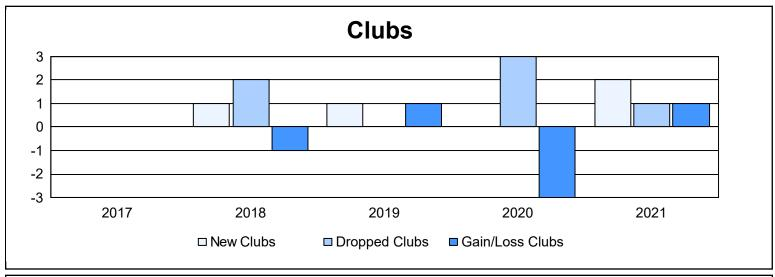
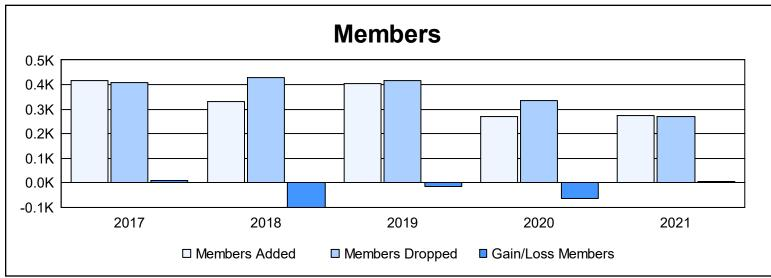
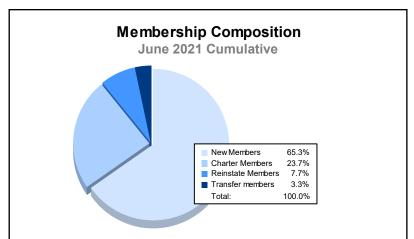
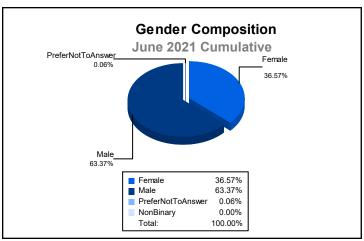
District 2 S3 As of June 2021 Cumulative

Year	New Clubs	Dropped Clubs	Gain/ Loss Clubs	New Members	Charter Members	Reinstate Members	Transfer Members	Total Member Added	Total Members Dropped	Gain/ Loss Members
2016-2017	0	0	0	385	3	13	14	415	407	8
2017-2018	1	2	-1	260	21	28	21	330	429	-99
2018-2019	1	0	1	343	26	17	17	403	417	-14
2019-2020	0	3	-3	216	4	15	33	268	333	-65
2020-2021	2	1	1	179	65	21	9	274	270	4
Average	1	1	0	277	24	19	19	338	371	-33









MBR0065 Page 2 of 2 6/7/2022 2:06:43PM